New Features

Technical Forum
Dealer Conference 2017



Reopen and Take Payment Lookup - Search Anywhere in Text

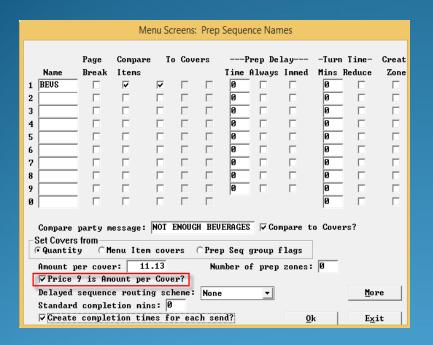
Restaurant Misc Data: Login Screen 2					
Fast Food stay in System jumps to first menu?					
□Enter check number in Station?					
Name/Name required on all orders?					
Show restaurant name on login screen?					
□No Advance Orders on Reopen Screen?					
Show First name Last initial?					
▼Reopen and Take Payment Lookup? ▼Search Anywhere in Text?					
User Cash Drawer Includes User Terminal Assignment?					
▼Show Average Check Display?					
Misc table default # party: 0 Minimum number in party: 0					
Fast order default # party: 0 Maximum number in party: 99					
Name for Misc Table Function: START TAB					
Name for Fast Order Function: FAST CASH					
Tent/Station number prompt: CHECK#					
Table number prompt:					
Manager Screen label:					
Cashout label: READINGS					
Age of consent: 21 0 Driver's license DOB check?					
Login Display Messages:					
XML Check Notifications: Some checks have either been updated or closed.					
The table #'s are:					
<u>O</u> k <u>Exit</u>					

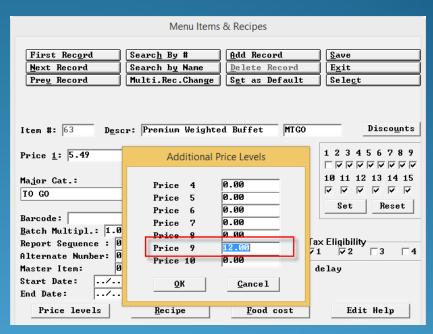
Reopen and Take Payment Lookup- Search Anywhere in Text





Price 9 is Amount Per Cover

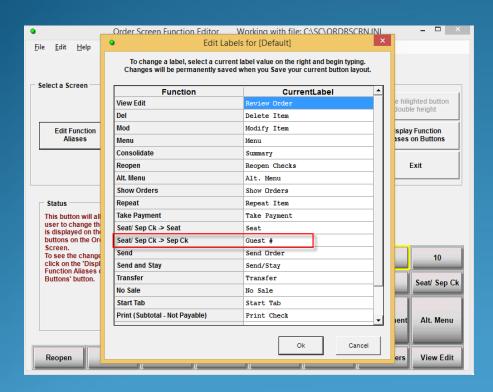


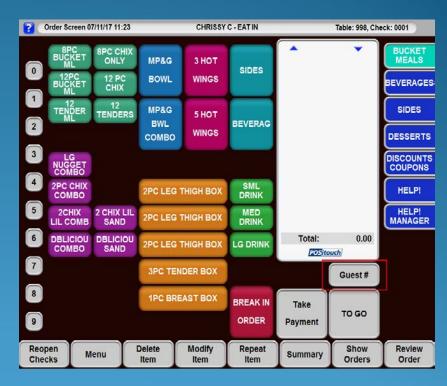


Enhancements for On Screen Check and Multiple Guests

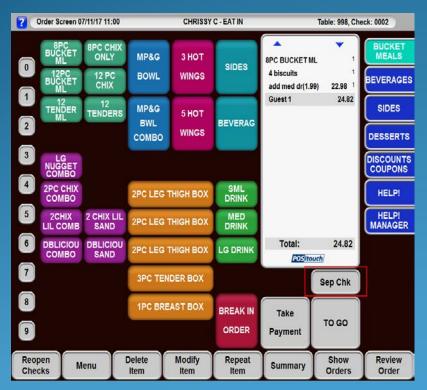
Restaurant Misc Data: Seats and Sep	arate Checks	
▼ Enable Seat/Sep Checks button for?	eats eparate Checks	
Separate Checks Features:		
▼ Repeated items stay with separate checks?	?	
▼ Display Guest# on button when touched?		
▼Order screen and U/E Pay bring first sep	check to payment?	
Seat Features:		
□Seat 0 not allowed?		
□Use Quantity buttons for seat selection?		
☐ Automatic seat increment within prep grou	.p?	
Repeat seat numbers on all items?		
☐ Seat numbers entered before main item?		
lacksquare Show seats on main item line on onscre	een check?	
lacksquare Seats added to all items starting with	h 1?	
∇ Seat makes separate checks at print?		
lacksquare Seats and Sep checks limited by # in part	ty?	
□Use Seat->Sep Chks button to make individ	lual chks?	
☐ Allow Male/Female Seats?		
No Split-off function?		
	<u>O</u> k E <u>x</u> it	

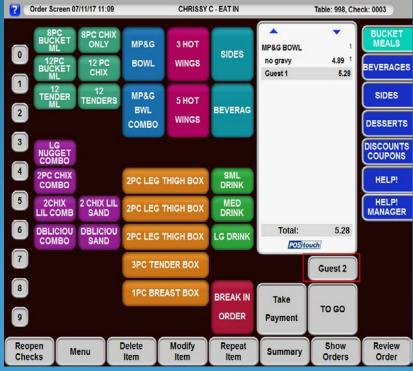
Enhancements for On Screen Check and Multiple Guests



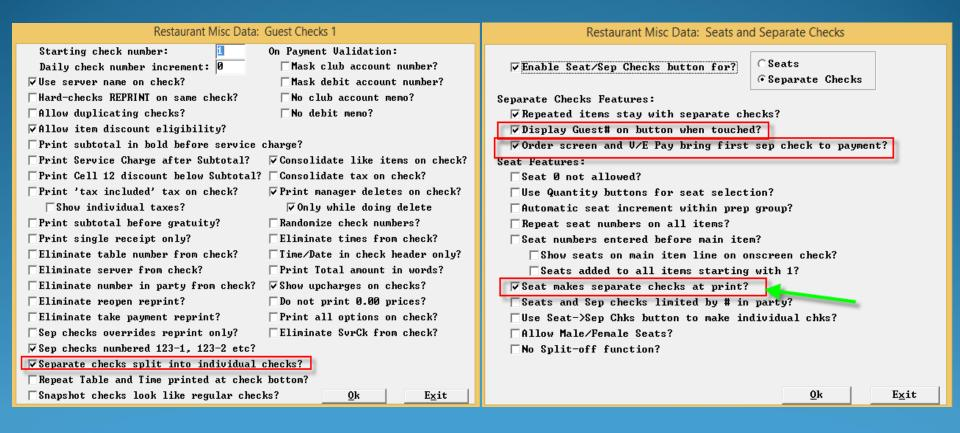


Enhancements for On Screen Check and Multiple Guests

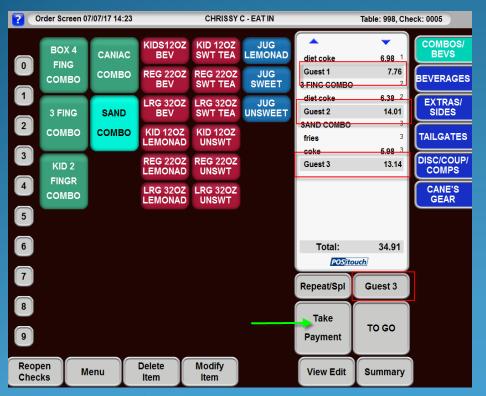




Restaurant Misc Data: Seats and Separate Checks					
▼ Enable Seat/Sep Checks button for?	C Se	ats parate Checks	:		
Separate Checks Features:					
▼ Repeated items stay with separate che	cks?				
▼ Display Guest# on button when touched	l?				
▼Order screen and U/E Pay bring first	sep	check to рауп	ent?		
Seat Features:					
☐ Seat 0 not allowed?					
\square Use Quantity buttons for seat select:	ion?				
lacksquare Automatic seat increment within prep	grou	p?			
Repeat seat numbers on all items?					
$oxedsymbol{ ilde{\Box}}$ Seat numbers entered before main item	n?				
lacksquare Show seats on main item line on or	scre	en check?			
lacksquare Seats added to all items starting	with	1?			
∇ Seat makes separate checks at print?					
\square Seats and Sep checks limited by # in	part	y?			
□Use Seat->Sep Chks button to make inc	livid	ual chks?			
☐ Allow Male/Female Seats?					
☐ No Split-off function?					
		<u>0</u> k	E <u>x</u> it		

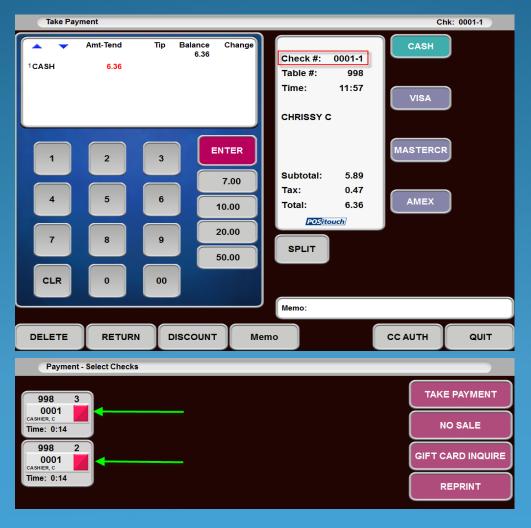


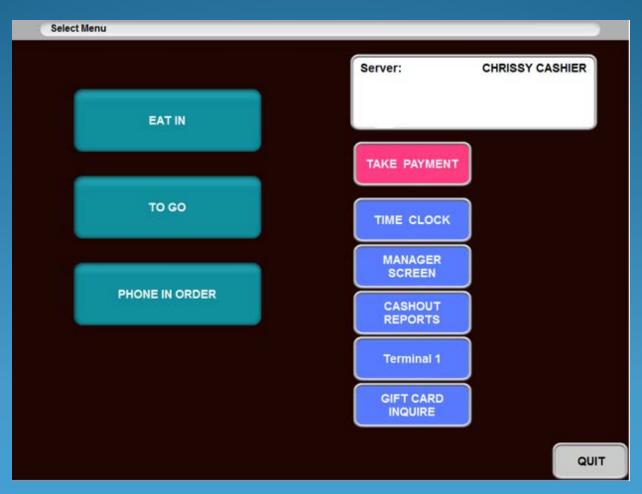
User Pr	ivilege (Codes:	Assign	Privileg	es	
Privileges	CASH	MGR	AMGR	OWNER	TRAIN	
1-Access tables	✓	✓		✓	✓	Γ
2-Access other's tables	✓	✓		✓	굣	Γ
3-Access Payment System	✓	~	~	~	✓	Γ
4-Cashout Self	✓	~	~	<u>~</u>	✓	Г
5-Cashout Servers/Drawers		~	~			Γ
6-Cashout House		~	~			Γ
7-Access Mgr Pay		~	~			Г
8-Access Mgr Screen	~	V	~	~	~	Γ
9-Access Fast Order	~	V	~	~	~	Γ
10-Access No-Sale		V	~	~		Γ
11-Stay in Payment	V		Г	Г	П	Γ
12-Access Mgr Paidouts		V	┍			Γ
13-Access Mgr Delete Items		~	✓	Г		Г
14-Access Mgr Transfer Chk		~	~			Г
15-Access Mgr Close Down						Γ
16-Access Grat & S/C		~	~	~		Γ
17-Mgr User/Term & Drawer		~	~	~		Γ
<u>S</u> ave						

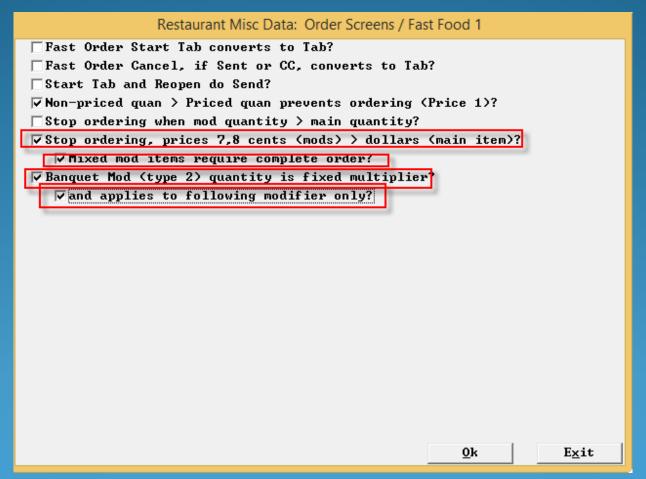




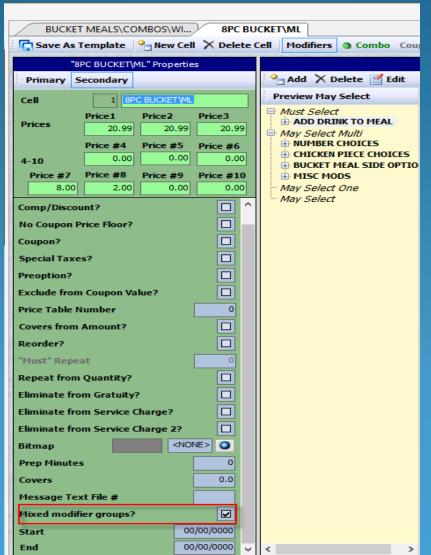
Restaurant Misc Data:	Guest Checks 1				
Starting check number:	On Payment Validation:				
Daily check number increment: 0	□Mask club account number?				
✓ Use server name on check?	□Mask debit account number?				
□Hard-checks REPRINT on same check?	□No club account memo?				
Allow duplicating checks?	□No debit memo?				
√Allow item discount eligibility?					
extstyle ext	charge?				
Print Service Charge after Subtotal?	☑ Consolidate like items on check?				
☐ Print Cell 12 discount below Subtotal?	□Consolidate tax on check?				
Print 'tax included' tax on check?	Print manager deletes on check?				
Show individual taxes?	✓ Only while doing delete				
Print subtotal before gratuity?	Randomize check numbers?				
Print single receipt only?	Eliminate times from check?				
Eliminate table number from check?	□Time/Date in check header only?				
Eliminate server from check?	☐Print Total amount in words?				
Eliminate number in party from check?	∇ Show upcharges on checks?				
Eliminate reopen reprint?	☐Do not print 0.00 prices?				
Eliminate take payment reprint?	Print all options on check?				
Sep checks overrides reprint only?	Eliminate SurCk from check?				
▼Sep checks numbered 123-1, 123-2 etc?					
▼Separate checks split into individual checks?					
Repeat Table and Time printed at check	bottom?				
Snapshot checks look like regular chec	ks? <u>0</u> k E <u>x</u> it				

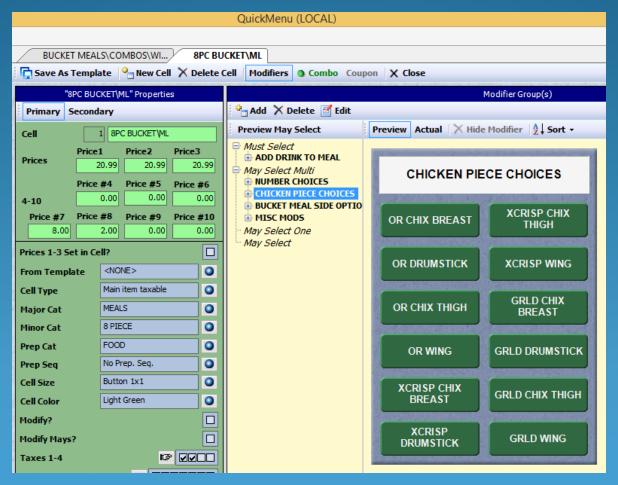




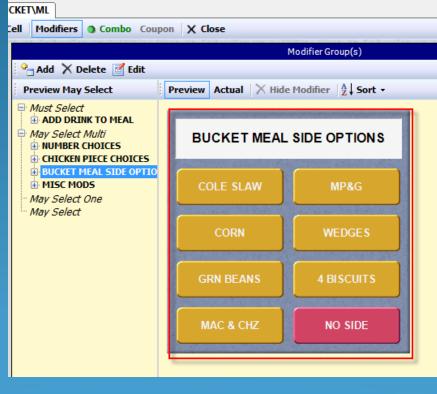




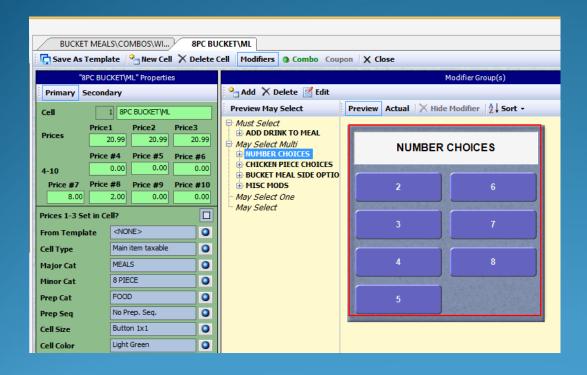


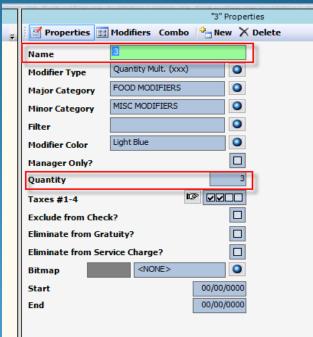




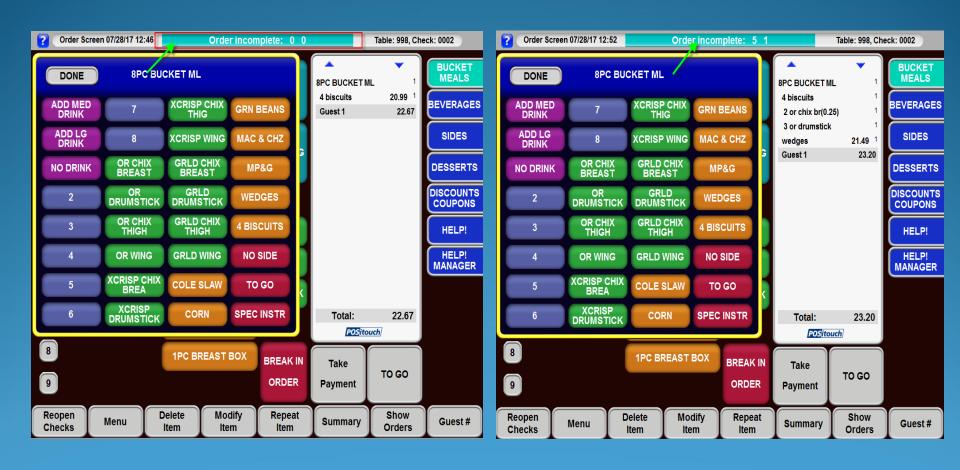


	Construction of the Constr	Wileya IIVa -							
		"C(OLE SLAW" Prop						
Properties	33 Modifiers	Combo	New X De						
Name	COLE SLAW								
Prices	Price1	Price2	Price3						
	0.00	0.00	0.00						
4-10	Price #4 0.00	Price #5 0.00	0.00						
Price #	7 Price #8	Price #9	Price #10						
	0.01	0.00	0.00						
Prices 1-3 Set in	n Cell?								
Modifier Type	Option		0						
Major Category	FOOD MOD	IFIERS	0						
Minor Category	SIDES		0						
Filter			0						
Option Routing	w/ main iter	n	0						
Prep Category	No Prep. Ca	at.	0						
Prep Seq.	No Prep. Se	eq.	0						
Modifier Color	Yellow		0						
Main Item?									
Check File Or	ıly?								
Modify?									
Modify Mays?									
Manager Only?									
Quantity			1						
Taxes #1-4		13°							
Inv. Item	10001 COLE S	LAW LG SIDE	0						

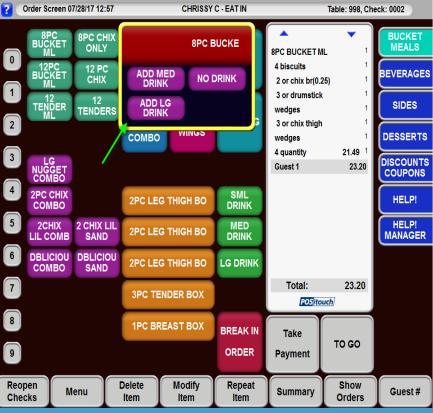




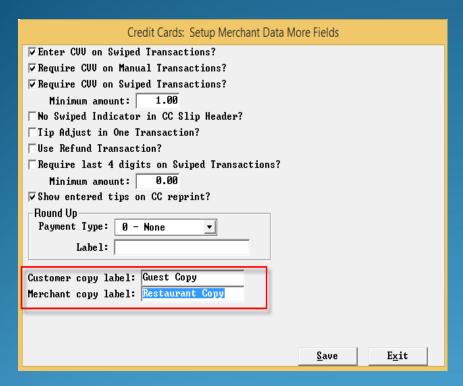


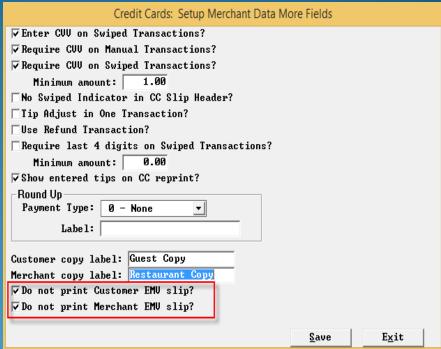






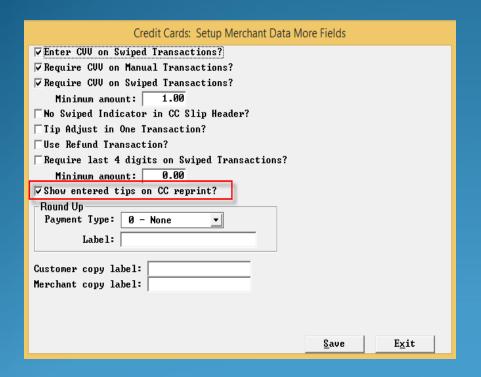
Credit Card Enhancements





Show Entered Tips on CC Reprint

Used in conjunction with Enter Tips on CC Auth



Credit Cards: Setup Merchant Data			ICC R
Restaurant name: BJ'S RESTAU	RANTS 544	Phone #: (619)814	-6350
Address line 1: 1370 FRAZER	ROAD	2:	
Additional text on DUPE:			
(line 2):			
(line 3):			
Credit card slip message:	PLEASE LEAVE SI	GNED COPY FOR SERVE	R
Credit card interface type:	3: Transit - st	andard record	
Number of copies to print:	2	Alt. Tips Label:	
Start tab Pre-auth amount:	1.00	CUV Label:	
Do not print slip if under:	0.00	▼ PS2000?	
☐ Print for manual entry?		✓ Print additiona?	l tip line?
□No Customer EMV slip?		□on all slips	?
Eliminate TIP from credit	card slip?	Force entry of (CC amount?
Print gratuity on cc slip?		No Enter Another	r?
Print server number on sli	p?		
☐Add gratuity to check amou	nt on cc slip?	▼Enter Tips on Co	C Auth?
▼Eliminate phone number fro	m credit slip?	Use XML for PCC	harge?
■No cardholder name on cc s	lips?	□Use Atomic trans	saction?
☐ Auto close for full amount	if no tips?	No CC quit on fa	ast order?
		☐ Print voided au	th slips?
Remote CC More 1 1	1 <u>o</u> re 2 Mor <u>e</u>	3 <u>S</u> ave	E <u>x</u> it

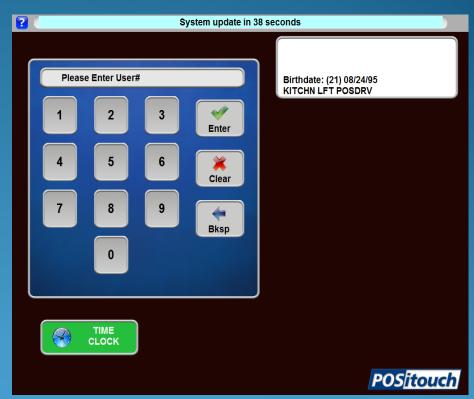
Prorate Suggested Gratuity on Credit Card Slips

Р	ayment System Se	etup: Gratui	ty/Servic	e Charge		
GRAT	UITIES – TIPS T	O SERVERS	, NOT P	ART OF S	ALES	
DESCRIPTION	TYPE AMOUN	IT TAX 1	TAX 2	TAX 3	TAX 4	SUGGEST
1-15 × 2	PCT ▼ 15.	00 🗆				✓
2-18 %	P-PCT ▼ 18.	00 V				✓
3-20 ×	?-PCT ▼ 20.	00				✓
Compute gratu:	-	-				
✓ Compute gratu:	-	tal includ	ding tax	c?		
▼Exclude Servi	ŭ				_	
	xes for Suggest		_	CC slip	s?	
✓ Prorate Sugge:			ips?			
Gratuity prefix	: SUGGESTED TIL					
SERVICE	CHARGES - NOT	PAID TO SI	ERUERS.	PART OF	SALES	
DESCRIPTION	TYPE AM	OUNT TAX	TAX TAX	TAX	TAX	INU
		1	2 3	4	CODE	#
1-PD COMMISSION	2−PCT ▼	3.00 ▼		☐ 1 ·	-Taxable	9998
2-HEALTHY SF	2−PCT ▼	4.00 🗸		☐ 1 ·	-Taxable	7992
3-DELIVERY	1-AMT 🔻	4.00		☐ 1 ·	-Taxable	▼ 0
4-	1-AMT	0.00		☐ 1 ·	-Taxable	▼ 0
□Do not split (Service Charges	on Sep Cl	hecks?	□On S	plit Che	ecks?
<u>A</u> dditional Sugges	ted Gratuities			<u>N</u> e×	t Page	E <u>x</u> it

Divides the Suggested Gratuity amounts by the number of credit card authorizations on a single check.

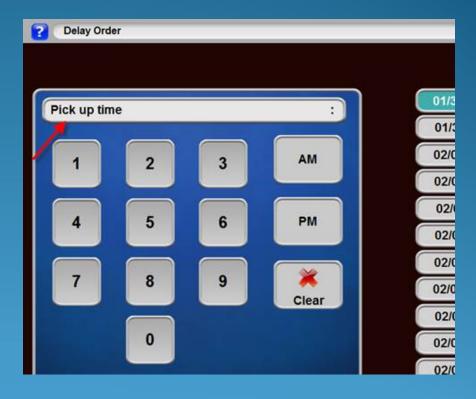
Immediate System Change Warning Time

Restaurant Misc Data: System 3
The day the week starts: The day the week starts: The day the week starts: Skin: Classic The day the week starts: The day
POS start file:
File to prevent manual shutdown:
Gift Certificate Printer: 0 - None ■ Use Term Check Printer?
Name for "Delete": Name for Paidout: PETTY CASH
Name for Paidin: COMMISSION
▼Use additional price levels 4-10? □Scale does not share serial line?
t Use network datagram recovery? $ t t t t t t t t t t t t t$
✓ Record delete last in check file? ✓ Teams carry forward to next day?
▼Allow set Prices 1-3 in cell? ▼Use extended Messages to People?
□PMS interface uses alternate CC#? □Use Revenue Quebec SRM devices?
□PMS interface uses network and TRANSERU? □Use QuickMenu?
□Record price level for items in check file? □No Quick Update?
▼Item start/end dates copied to order cells? ▼Allow Mixed Mod. Groups?
□ Remove deleted comps and gift cards from NRT? □ Create POSiPortal File?
Use alternate XML order processing approach?
▼Options w/Options returns to first option level?
User terminal and drawer carry forward?
Eliminate carryforward of checks?
Close checks to payment type at shutdown: ∅ - None
Immediate System Change Warning Time (sec): 45
Ok Exit.



Configurable Send Time Message

Restaurant Misc Data: View/Edit	
VERNING AND ALL DESCRIPTION OF THE PROPERTY OF	ld? VUse vieu/edit REPEAT?
VUse vieu/edit SELECI?	
Use view/edit DELETE ALL?	♥Use view/edit SEND ORDER?
VUse view/edit SEND/PRT-CHECK?	☐Use view/edit SEND/RUN-TAB?
VUse view/edit SEND/PRT-TOT?	□Use view/edit SEND/PRT-PAY?
Send and Stay starts delayed send?	□Use vieu/edit PRINT?
Down arrow repeats guest number?	Delayed send prints check?
Produce Tab Chit on first Send Order?	☐ Eliminate Next function?
▼Allow server change from v/e transfer?	┌Overrings default deselected
▼Allow changing deletion reasons?	₽Allow CC Auth?
Repeat only from current menu?	200 (80 - 200 (30 00 00 00 00 00 00 00 00 00 00 00 00 0
Server transfers require acknowledgment	:7
View/edit record items deleted before s	ending?
Deleting unsent Combos requires manager	· delete priv?
View/edit delayed send timer amount (mi	inutes): 0
Prompt for Delete DEL	Prompt for Modify MODIFY
Advanced order offset time (minutes):	15
Prompt: Pick up time	Act.
Adv. Order sends Dumny Prep to Routing	Entry: 8- None *
Price number for cook time seconds:	0
Average cook time seconds:	0
0 1 11 21 11 1 1 1	n Ob Evit



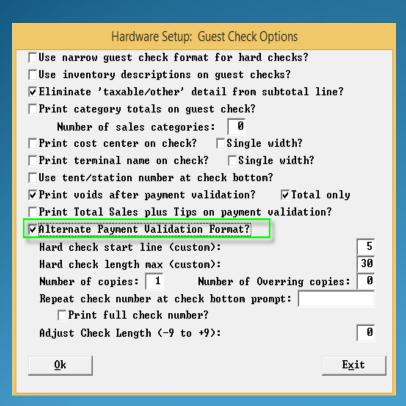
Split Delivery Checks But Not the Delivery Fee

	Payment Sy	stem Setup	: Grati	uity/Se	ervice Cha	arge		
GRA	TUITIES -	TIPS TO S	ERVER	S, NO	T PART (OF SAL	ES	
BEG OBJ BET OU	T. 1. T. T.	AMOULE					OH COTOT	
DESCRIPTION	TYPE	AMOUNT	TAX	TAX		TAX	SUGGEST	
1-15 %	0 DOT 1	15.00	1	2	3	4	-	
	2-PCT ▼						V	
2-18 %	2-PCT ▼	18.00	┍	,			⊽	
3-20 %	2−PCT ▼	20.00				1	✓	
Compute grat	_	_	_		43			
✓ Compute grat	_		. 1nc1	uaing	taxi			
Exclude Serv	•		C 4		00 -	142		
Show check b			Gratu:	ıtıes	on CC s	:11p:		
Gratuity prefi	IX: SUGGES	IED IIP						
erbii (CE CHARGES	_ NOT DOI	ח דה	e E DII E	De DADI	r 00 e	AT EC	
DESCRIPTION	TYPE				no, ran Tax tax	TA:		INU
DESCRITTION	1111	HIIOUI	1 1 1 1 1 1 1 1	2	3 4	CO	•	#
1-PD COMMISSION	2-PCT	- 3-	<u>00</u> 🔽	_			xable 🔻	9998
2-HEALTHY SF	2-PCT		00 V				xable •	9992
3-DELIVERY	1-AMT		00 🔽				xable •	9993
4-SER CHG 4	1-AMT		00 🔽	Г	ГГ			10200
Do not split	Service (Charges on	Sep (Check	s? √ {	n Spl:	it Checks	?
Additional Sugge	ested Grati	uities				Next :	Cage	E <u>x</u> it

Show Check Boxes for Suggested Gratuity on CC Slip

Payment System Setup: (Gratuity/Service	ce Charge						×
GRi	ATUITIES -	TIPS TO S	SERVERS	, NOT	PART	OF SALE	S	
DESCRIPTION	TYPE	AMOUNT	TAX	TAX	TAX	TAX	SUGGEST	
			1_	2	3	4	_	
1-LARGE PARTY	2−PCT ▼	15.00						
2-FUNCTION	2−PCT ▼	18.00						
3-12345678901	2−PCT ▼	0.00						
□Compute grat	tuity tax i	independer	itly?					
□Compute grat	tuity on ch	eck total	l inclu	ding 1	tax?			
Exclude Serv	vice Charge	s?						
Show check J	boxes for S	uggested	Gratui	ties (on CC :	slip?		
Gratuity pref:	ix: 123456	789012345						
SERUI	CE CHARGES	- NOT PAT	ID TO S	ERVER	S, PAR	T OF SA	LES	
DESCRIPTION	TYPE	AMOUR	NT TAX	TAX T	AX TAX	TAX		INU
			1	2	3 4	COD	E	#
1-FUNCTION	2-PCT	▼ 18.	00 V	~		1-Tax	able 🔻	0
2-1234567890123	45 1-AMT	▼ 0.	00 🗆			1-Tax	able 🔻	0
3-	1-AMT	▼ 0.	00 🗆			1-Tax	able 🔻	0
4-	1-AMT	₹ 0.	00 🗆			1-Tax	able 🔻	0
Do not split	Service C	harges or	Sep C	hecks	? [On Spli	t Checks	?
<u>A</u> dditional Sugge	ested Gratu	uities				<u>N</u> ext P	age	E <u>x</u> it

Alternate Payment Validation Format



Payments: CASH CASH CHANGE 09/06/2016 14:29	Subtotal 8.00	Tip/Chg 0.00 12.00	Amt-Tend 20.00 12.00 8.00
Total Sales plus Tips:			8.00

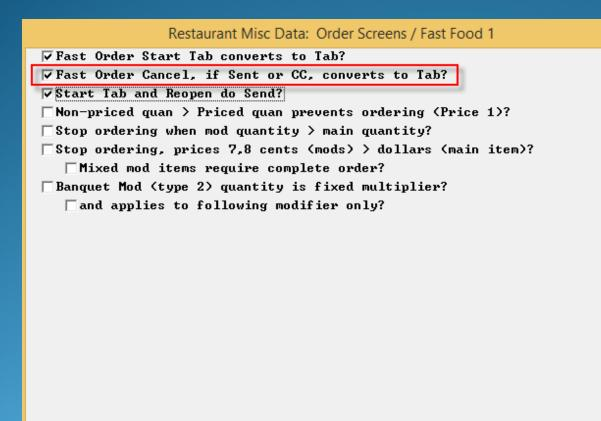
Payments: VISA 09/06/2016 14:29	Subtotal 18.00	Tip/Chg 2.00	Amt-Tend 20.00
03/06/2016 14.23			20.00
Total Sales plus Tips:			20.00

Fast Order Start Tab Converts To Tab

Restaurant Misc Data: Order Screens / Fast Food 1 Fast Order Start Tab converts to Tab? Fast Order Cancel, if Sent or CC, converts to Tab? Start Tab and Reopen do Send? Non-priced quan > Priced quan prevents ordering (Price 1)? Stop ordering when mod quantity > main quantity? Stop ordering, prices 7,8 cents (mods) > dollars (main item)? Mixed mod items require complete order? Banquet Mod (type 2) quantity is fixed multiplier? and applies to following modifier only?

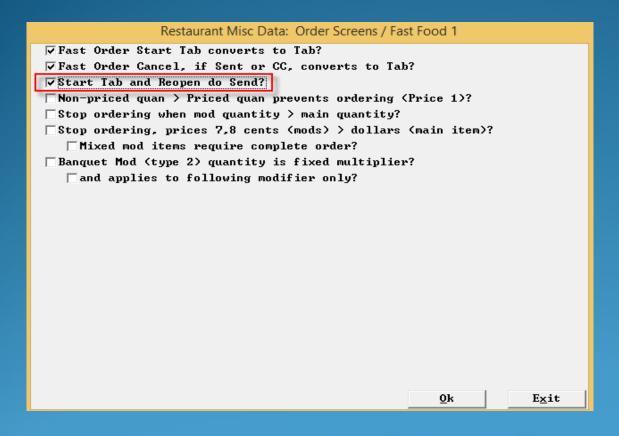
- Works like a "quit" when running a cc on a fast order
- Check number and table number stay the same
- Becomes a retained check that can be reopened multiple times as a misc.table check would.

Fast Order Cancel, if Sent or CC Converts to Tab



With this flag on if you try to cancel a fast order and the items are sent already or there is a cc authoriztion, the fast order check converts to a start tab.

Start Tab and Reopen Do Send



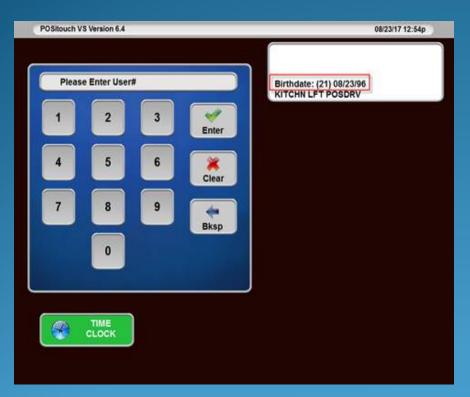
- With this flag on if in a fast order and you touch start tab or reopen, it does a send before going onto the next step.
- There is no popup question, this is automatic, if this flag is turned on.

Driver's License Birthdate Check

Restaurant Misc Data: Login Screen 2		
Fast Food stay in System jumps to first menu?		
Enter check number in Station?		
Name/Name required on all orders?		
Show restaurant name on login screen?		
No Advance Orders on Reopen Screen?		
Show First name Last initial?		
Reopen and Take Payment Lookup?		
User Cash Drawer Includes User Terminal Assignment?		
Show Average Check Display?		
Misc table default # party: 1 Minimum number in party: 1		
Fast order default # party: 0 Maximum number in party: 99		
Name for Misc Table Function: START TAB		
Name for Fast Order Function: FAST CASH		
Station number prompt: CHECK#		
Table number prompt:		
Manager Screen label:		
Cashout label: READINGS		
Age of consent: 0 Driver's license DOB check?		
Login Display Messages:		
XML Check Notifications:		

- Allows a bartender to swipe a mag card equipped drivers license to have spcwin check to see if the person is of age.
- Displayed at login based on the first field within "age of Consent"

Driver's License Birthdate Check



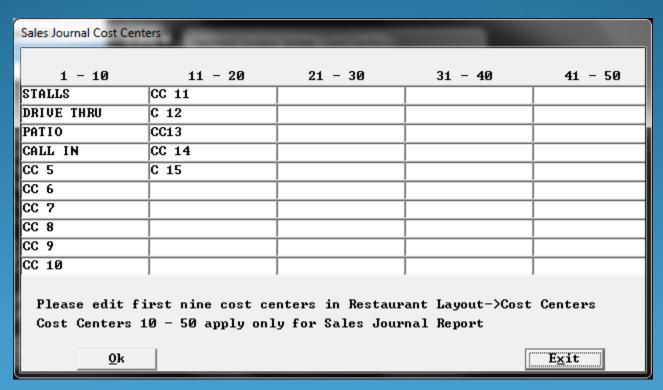


Timed Price Reorder at Shift Change

If there is a difference in price for shifts, the timed price will automatically change according to shift/time of day.

50 Costcenters

Currently we limit costcenters to 9 at the foh and sum any costcenters from 9-50 into #9. This feature opens it up to 50 individual Costcenters.

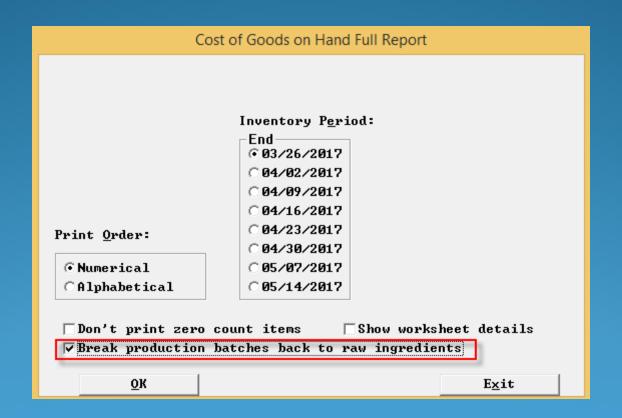


Order Items Such as Discounts and Coupons with Mag Card Swipe

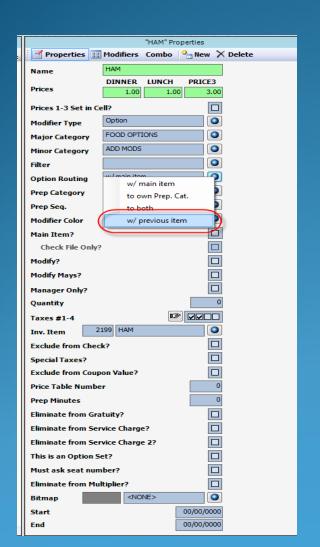
Magnetic cards encoded on track 2 as "0000001234567". This type of card must start with 6 '0's' and then the barcode that you configure in your menu item. The card can be swiped on the order screen or on the view edit screen.

Barcode: 1234567

Break Production Batches Back Into Raw Ingredients

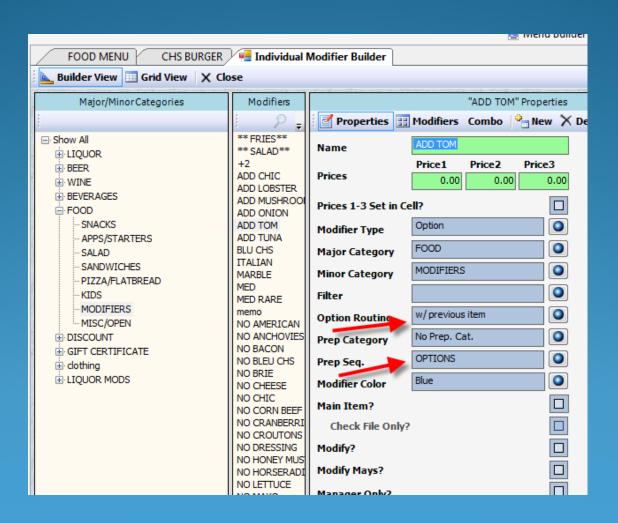


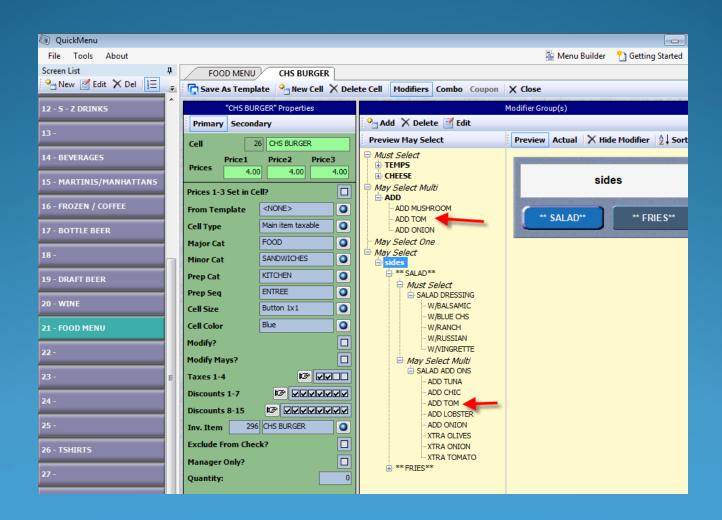
W/ Previous Item – Option Routing

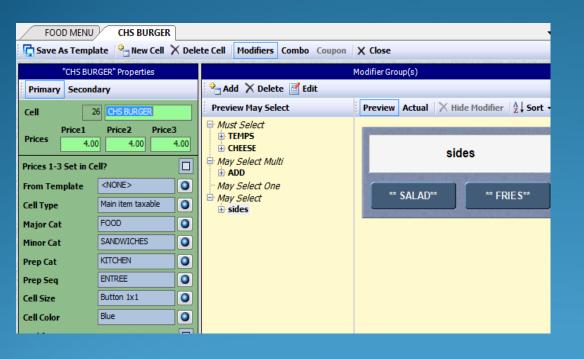


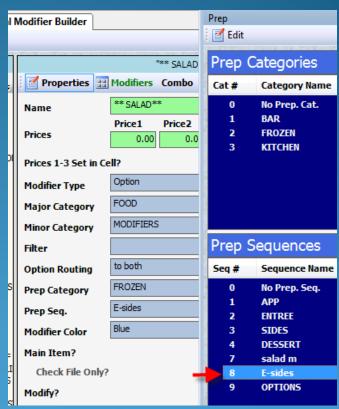
Menu Screens: Prep Printout Option 2	
f Eliminate from Prep Slip Table Number? Tonly for Misc Table	/Start Tah?
Server? Number in Party?	
Then have.	_ IOIPIIIGI NGPC.
∏Auto send prep seq groups w/delay?	Show course breaks on vdu?
│ │ │ Auto send prep seq groups w/vdu bump?	Show prices on prep slips?
of All VDU's?	✓Sort options by prep sequence?
Use SELECT button for 'send all'?	□by prep category?
Repeat check number at prep bottom?	▼seq 9 sorts with parent?
Conditional routing checks options?	Use conditional routing?
□No seats on By Item VDU's?	Expedite box prints in red?
Repeat server/table at VDU bottom?	
□at vdu top?	
Print Time Double High at prep bottom	?
□ in Red?	
▼Highlight menus starting w/ * at top	of prep?
Prep seq group 0 options stay with	preceding Main Items
Prep trailer line 1:	
Prep trailer line 2:	
Prep trailer line 3:	<u>O</u> K E <u>x</u> it

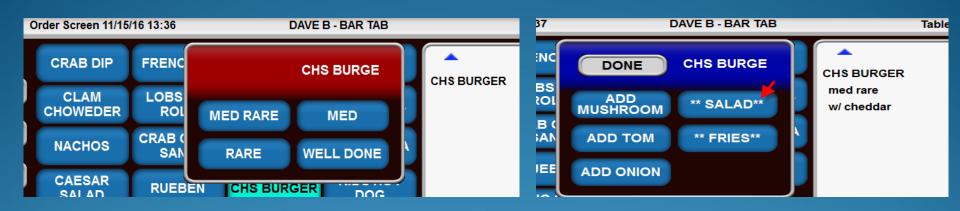
 In version 6.41 building modifiers is easier than in the past where we would have to build multiple modifiers of the same name and put them in different sequences. There is an option routing choice "with previous item" to be used for sorting modifiers. You will need to flag "sort options by prep sequence", and "seq 9 sorts with parent". You do have to go into prep sequence names and create a sequence 9. In this case this seq 9 is named "OPTIONS".



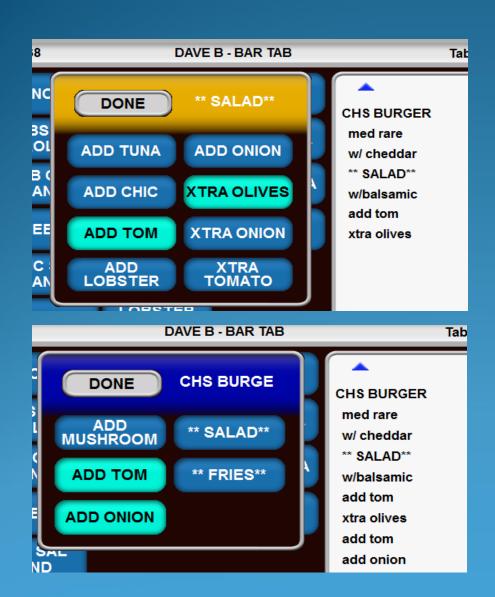












T998 00:09 CHS BURGER **MED RARE** W/ CHEDDAR **ADD TOM ADD ONION** ** SALAD** W/BALSAMIC **ADD TOM** XTRA OLIVES

Time: 12:04p Table: 998 CK# 0001 DAVE B SALAD PREP # in Party 1 ** SALAD** W/BALSAMIC ADD TOM XTRA OLIVES

KVDU Course Breaks

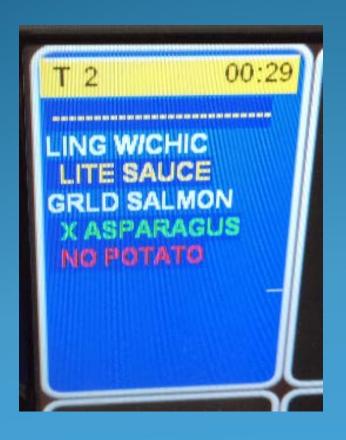
Improvement to Prep Breaks on KVDU's. In previous versions when using the flag below "show course name at prep breaks", we could still only show the name of a prep sequence on a prep slip, not on a kvdu..

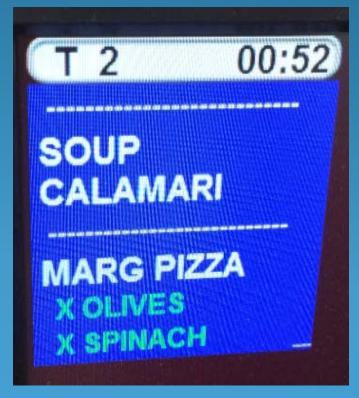
Menu Screens: Prep Printout Option 1				
Prep header adjust (by 3 lines) range -1 to +3: 1				
Prep printout format: 0- Main item and	mods sep lines, double width. 🔻			
Use prep delimiter? Pre	ep delimiter:			
Prep Header Double High? Pre	ep trailer length (0-default): 0			
▼ No header at course break? Pre	ep minimum length (0-default): 0			
Print check total on prep? Pag	ge break after lines (0-99): 0			
☐not on VDU? ☐not on show orders?	V Use option routing?			
Prep slip total?	☐ Print date on prep?			
Show course name at prep breaks?	Cut at prep sequence break?			
Repeat server/table at prep bottom?	Repeat server/table at prep bottom? Consolidate like items?			
☐ Beep after prep (printer dependent)?	☐Beep after prep (printer dependent)? ☐by main item only?			
Extra blank lines between main items?by inventory number?				
✓ Allow prep sequence on view edit?	Sort Prep Printouts			
☐ Print inventory description on prep?	☐ By Sep-Chk			
☐ Modifiers print in main item color?	▼ By Prep Sequence			
☐ Print check number barcode?	By Prep Category			
☐ Barcode bumps VDU orders?	☐ By Item Name			
□Send to dupe printers on 2nd pass?	As Ordered?			
$\square\dots$ consolidate on second pass?	Set Prep time from			
☐sort on second pass?	ONot used			
sort by Sep-Chk on second pass?	Quantity and print Prep Time			
□only if printer routed to?	• Menu item field			
Mods as Main Items sort with Main Item?	Caus Evit			

Menu Screens: Prep Printo	ut Option 2		
F!'-'	O!!-		
Eliminate from Prep Table Number?	Slip Only for Misc Table/Start Tab?		
□Server?	▼ Number in Party? ☐ Check Number? ☐ Time?		☐Time?
□Menu Name?	☐ Printer Name?	▼Terminal Name?	
Auto send prep of All VDU's Use SELECT butt Repeat check nu Conditional rou No seats on By	ton for 'send all'? umber at prep bottom? uting checks options?	Show course brea Show prices on p Sort options by by prep categ Seq 9 sorts w Use conditional	wep slips? prep sequence? ory? vith parent? routing?
☐Print Time Double High at prep bottom?			
□in Red?			
extstyle ext			
Prep seq group Ø options stay with preceding Main Items			
Prep trailer 1:	ine 1:		
Prep trailer 1:	ine 2:		

KVDU Course Breaks

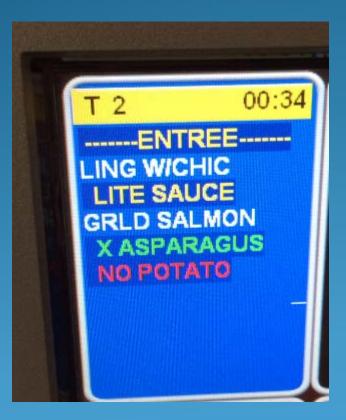
This is what you will see without the "show course names at prep break" and this is how it would show previous to version 6.41 regardless of the flag setting





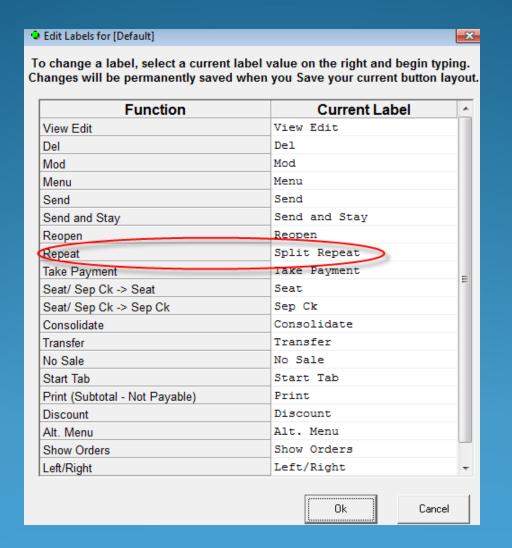
KVDU Course Breaks

Now you will see the actual prep sequence course name

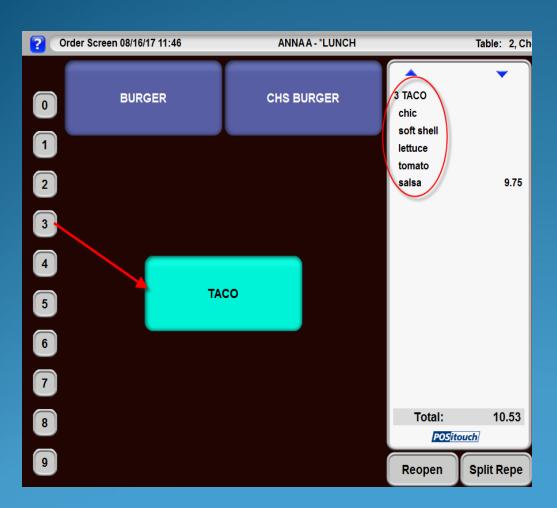




Split Repeat Function

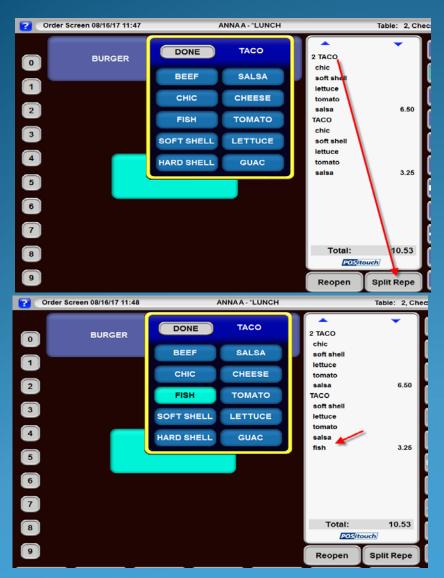


Split Repeat Function



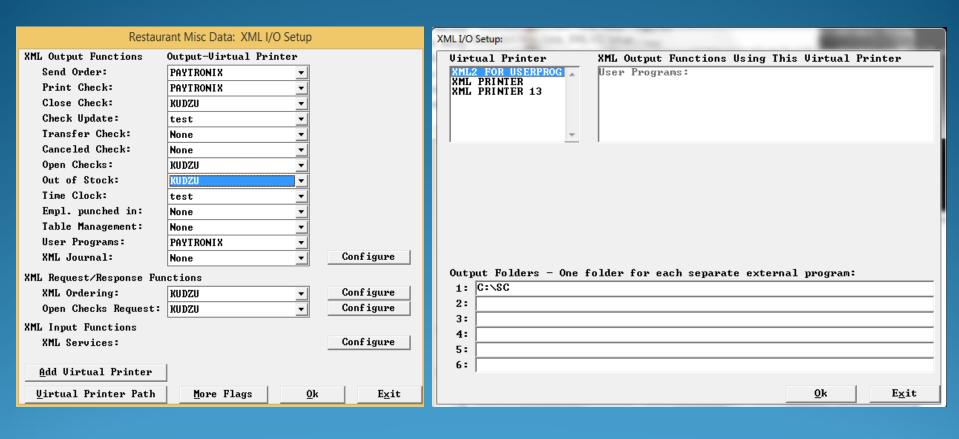
Here you see that 3 Tacos were ordered with Chic, Soft Shell, lettuce, tomato and Salsa

Split Repeat Function

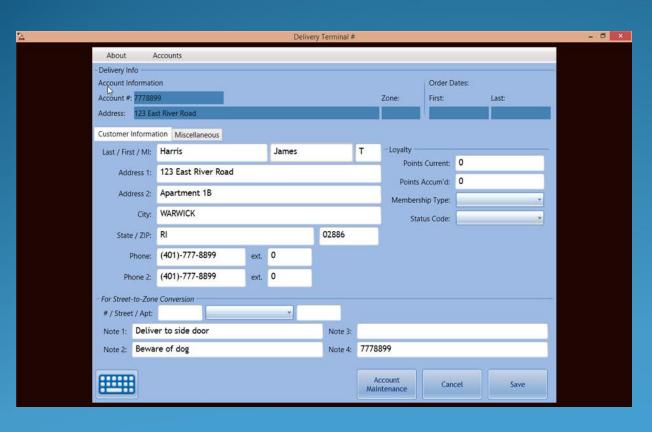


We need to modify just one of those Tacos so we touch the Main item "3 Taco" then touch Split Repeat which will split off only 1 of those orders, so now you see 2 Taco with all it's mods, and can now modify the third Taco

Virtual Printer Path Setup



The User Interface for DELIVERY. EXE Has Been Updated and Improved.



Requirements

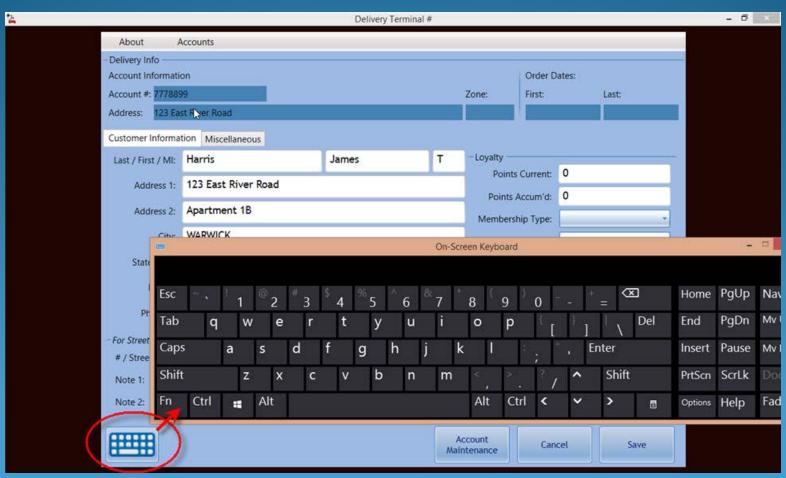
Delivery.exe - 06/07/17 or later

RDC_UTIL.DLL - 12/27/14 or later

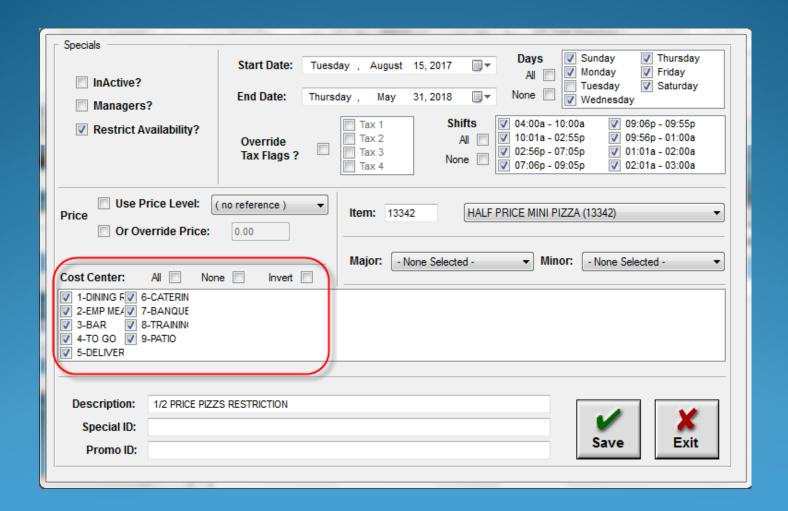
WPFPOSICUSTOM.DLL - 04/30/17 or later

SIMPLELOGGER.DLL - 06/07/17 or later

The User Interface for DELIVERY.EXE Has Been Updated and Improved.



Specials – Costcenter Field



Special Message with Flash Category

Now allows for Flash Category (Item) to be \$0.00

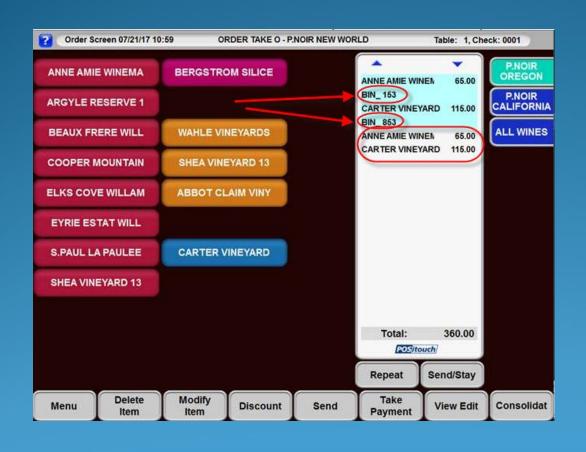
Top line 1 Top line 2 Bottom line 2 Bottom line 2 Bottom line 3 Bottom line 4 Bottom line 5	Hard Soft	t Double	Text - Double width max 20 characters GREGGS RESTAURANT EAST PROUIDENCE ASK US ABOUT OUR PACKAGE SPECIAL EVERY MONDAY AND TUESDAY BEST DEAL IN TOWN ****** STRAWBERRY SHORTCAKE IS BACK!
Top line 2 Bottom line 1 Bottom line 2 Bottom line 3 Bottom line 4			GREGGS RESTAURANT EAST PROVIDENCE ASK US ABOUT OUR PACKAGE SPECIAL EVERY MONDAY AND TUESDAY BEST DEAL IN TOWN ******
Bottom line 6 Bottom line 7 Bottom line 8			XXXXX
Print Special messages on every n'th checks: 1 (see Headings 2 and 3) exclude fast orders? exclude regular checks? on CC slips, not checks? force auto reprint? Print Special checks messages if flash category: 13 Print header messages after Check# header lines?			
<u>Q</u> k		<u>C</u> e	nter Text E <u>x</u> it

Hardware Setup: Guest Check Headings: Headings: Edit	WILITERSTEE
At top of check? Print on hard check? Varint on soft check? Varint on soft check? Varint on soft check? Varint on red? Print on gift certificates? Varint on payit certificates? Varint on payit reprict check? Print on reprint special chks? On CC slips only? On gratuity checks? On payient reprint checks only? Print above check total? Flash Category: O - None Varint check/Category Minimum: O.00 Text: LIKE US ON FACEBOOK	Cost Centers 1-9 multiple 1-50 single 1-9 multiple 7-1 DINING ROOM 7-2 PUB 7-3 TAKEOUT 7-4 HOLIDAY SALES 5- ONLINE ORDERS 6- TRAINING 7- 8- 9- 1-50 single 0- None
<u>O</u> k <u>C</u> enter Text	Exit

Cost Center 1 – 50 Multiple or Single Selection

Hardware Setup: Guest Check Headings: Headings: Edit	viultiple or Si
At top of check? Print on hard check? Print on soft check? Double wide - max 20? Print in red? Print on gift certificates? Special (nth check, flash cat,)? Elim print on paymt repr chks? Print on reprint special chks? On CC slips only? On gratuity checks? On payment reprint checks only? Print above check total? Flash Category: 0 - None	Cost Centers 1-9 multiple 1-50 single 1-9 multiple 1- DINING ROOM 2- PUB 3- TAKEOUT 4- HOLIDAY SALES 5- ONLINE ORDERS 6- TRAINING 7- 8- 9- 1-50 single 0- None
Text: LIKE US ON FACEBOOK	
<u>O</u> k <u>C</u> enter Text	E <u>x</u> it

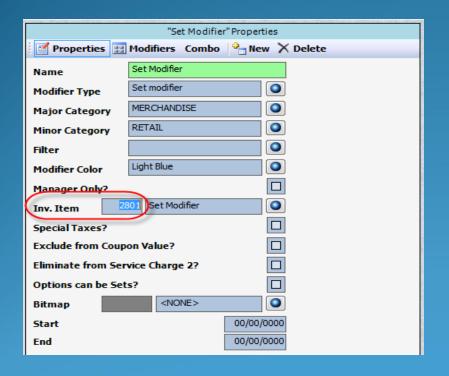
Repeating Auto Combo'd Items

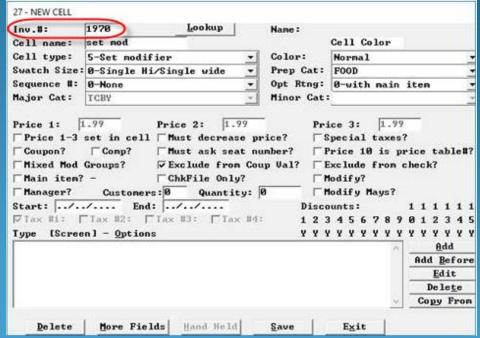


Fixed the ability to use the Repeat function on items that have Auto Combos attached.

Set Modifiers with Order History and Place Order

Need to make sure that the Set Mod (cell type 5) has an Inventory number. That was not allowed in previous QM versions.





New Features and Implemented Fixes

- Fix changing quantity on coupons and comps. Blocks changing quantity on a rung up coupon or comp
- Fix repeat of manager items. Blocks repeat of manager items.
- Fix to treat all spcwin.ini entries (Yes/No) as non-case sensitives.